



# Presentazione dei progetti finanziati da FRRB nell'ambito della Call JTC 2016

Paola Larghi *Scientific Officer* Fondazione Regionale per la Ricerca Biomedica



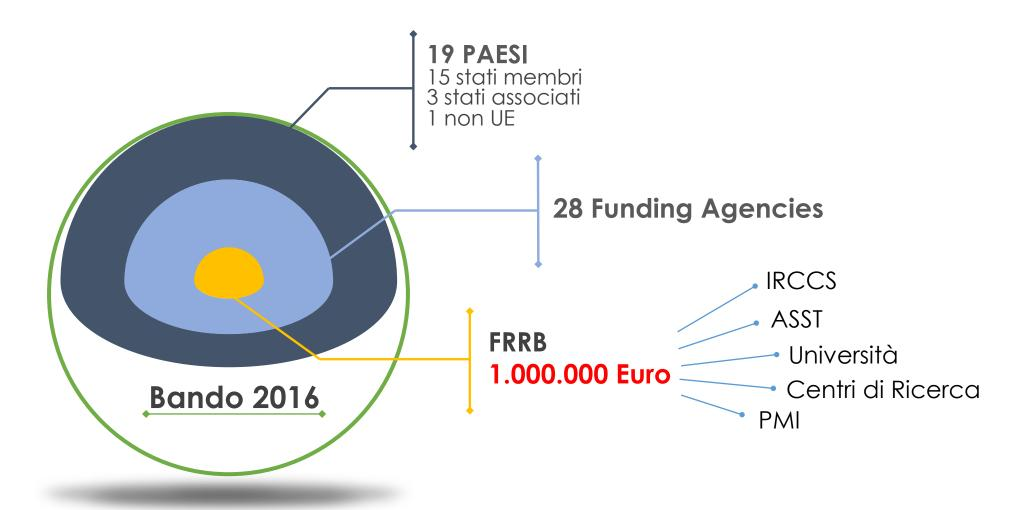






# Bando TRANSCAN-2 JTC2016

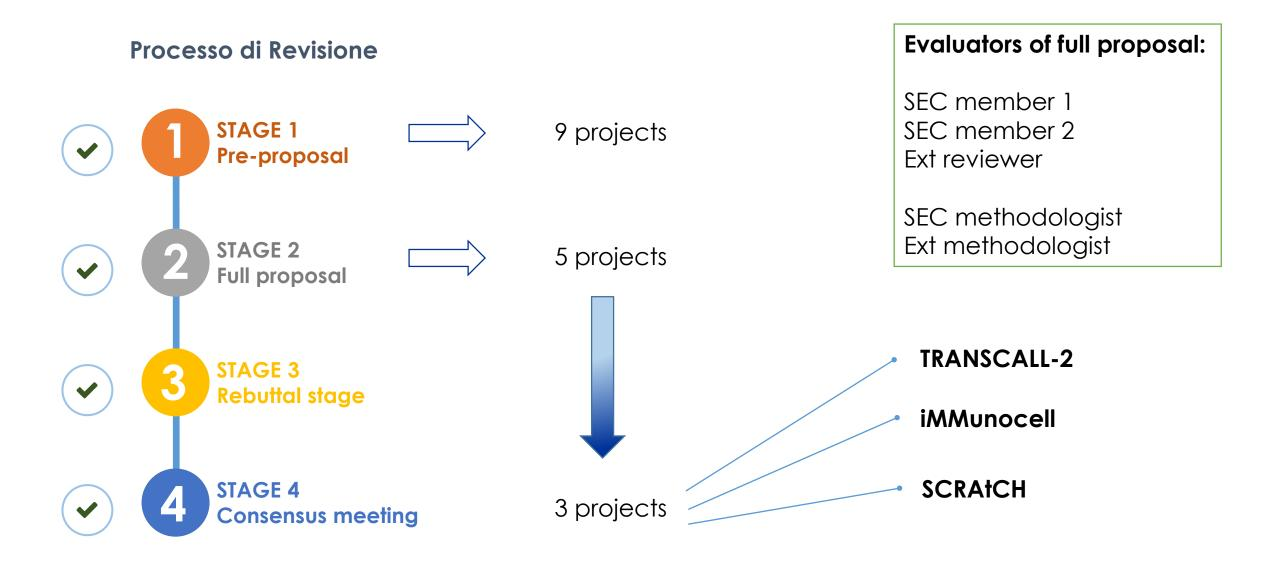
Minimally and non-invasive methods for early detection and/or progression of cancer







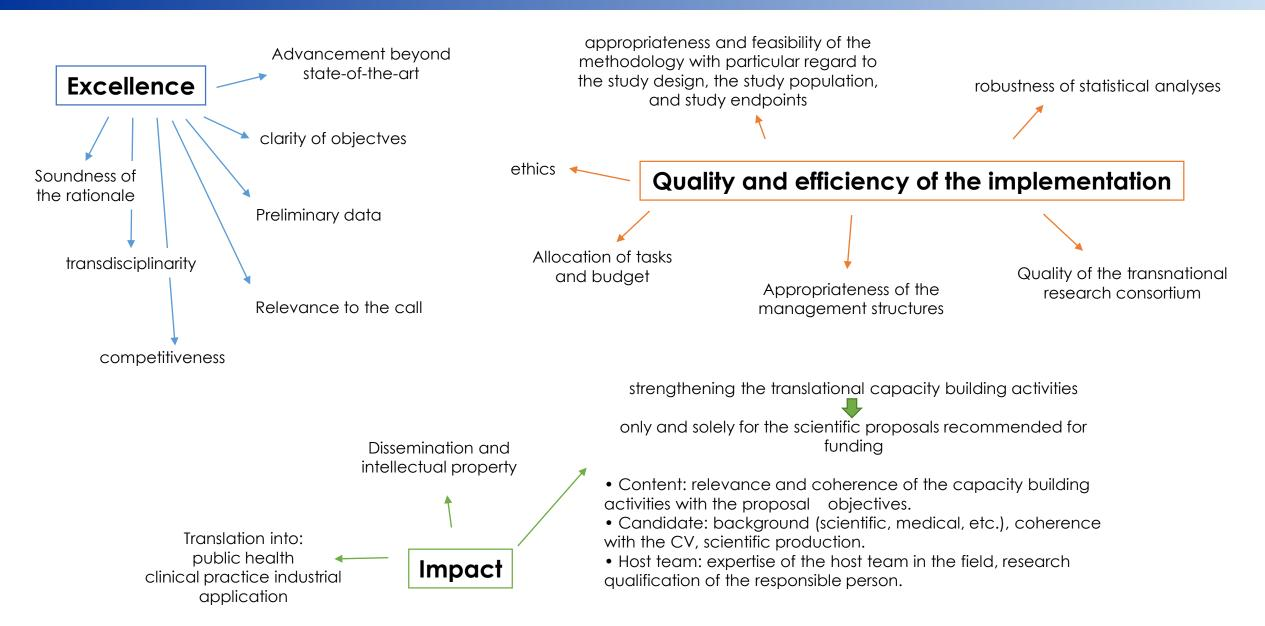


















# TRANSCALL-2

Integration of genetic biomarkers and early Minimal Residual Disease to improve risk stratification and cure in childhood Acute Lymphoblastic Leukemia.

#### Consortium members:

- 1. University of Milano Bicocca, Italy Prof. Andrea Biondi COORDINATOR
- 2. ASST Monza, Italy Prof. Alberto Piperno
- 3. Hannover Medical School, Germany Martin Stanulla
- 4. University of Heidelberg, Germany Martina Muckenthaler
- 5. Sheba Medical Center, Israel Shai Izraeli
- 6. Univeritè Paris Diderot, France Helene Cavé

Total requested funding: 1.485.568 → total funded by FRRB: 464.996

#### **Evaluation**:

<u>Reviewer 1</u>: the project has a solid workflow, good organization of the work projects and it is based on a skilled collaboration among several European partners. Impact in the state the art and translational aspect are evident.

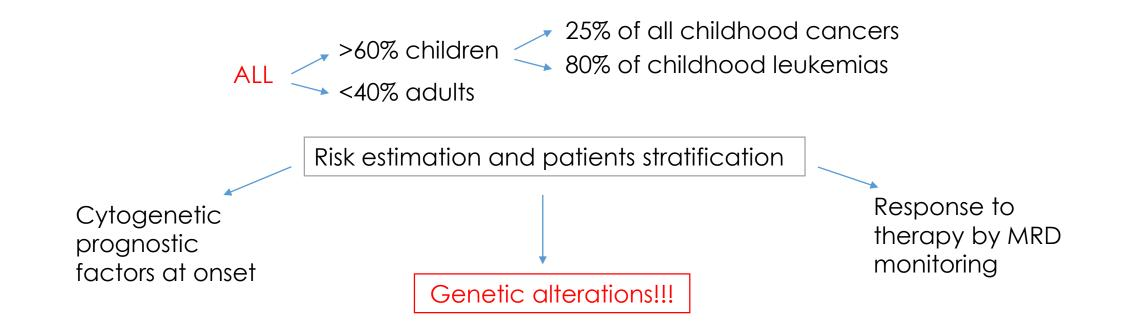
<u>Reviewer 2</u>: built on the expertise of the cooperation of the existing consortium that have lead to remarkable revolution on risk stratification and therapeutic adjustment for patients with ALL. Appropriate methodology and high potential impact.

<u>Reviewer 3</u>: innovative project with a well-designed study plan by a highly experienced team of experts within the field. Potential to provide meaningful and insightful impact to both clinical and research fields.

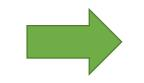








Aim of the project: use minimally invasive methods to screen childhood leukemia population for new molecular markers at diagnosis.



- Identify new subgroups
- Improve risk stratification
- Improve clinical decision making for a more personalized and evidencebased treatment







### AIM 1: identification of new genetic subgroups in childhood ALL

WP1 Develop methodological guidelines for validation of biomarkers and MRD analyses. • TRANSCALL • New protocols • Methodology for multiplexing information	WP2 Detect new abnormalities in BCP- ALL patients treated with updated protocols and assess their biological significance, according to selected biomarkers in WP1: Kinase fusion genes CRLF-JAK-STAT aberrations MEF2D-rearranged cases Deregulation of DUX4 and ERG ZNF384 fusion genes	WP3 Detect new abnormalities in <b>T-ALL</b> patients treated with updated protocols and assess their biological significance. Validation of these new biomarkers will be performed similar to WP2	WP4 Dissect the subclonal composition of BCP- and T-ALL and their biological significance, which is currently unknown.
PARTNERS 1,2,3,4,5,6	PARTNERS 1,2,3,5,6	PARTNERS 2,4,6	PARTNERS 1,2,3,5,6

### AIM 2: Explore the feasibility and transferability of current standards to less invasive methods

WP5 1. Measurement of cell free DNA in serum of patients compared to DNA in circulating blasts	
2. Analysis of biomarkers from serum samples compared to standard protocols to evaluate MRD PARTNERS: 1,2,3,5,6	







# iMMunocell

Single-cell immunophenotypic and transcriptomic profiling for minimally-invasive detection of early multiple myeloma.

#### **Consortium members:**

- 1. Fundaciòn para la Investigaciòn Medica Applicada, Spain Jesus San Miguel COORDINATOR
- 2. ASST Spedali Civili Brescia, Italy Dott. Aldo Maria Roccaro
- 3. Universitàtsklinikum Heidelberg and HUMC, Germany Harmut Goldschmidt
- 4. IUC Oncopole, France Hervè Avet-Loiseau

Total requested funding: 1.106.356 → total funded by FRRB: 432.259

#### **Evaluation**:

<u>Reviewer 1</u>: excellent project, very well designed and structured, with the potential to have a very significant clinical impact. Impressive record of publications and scientific projects awarded by the team and positive impact of previous collaborations.

<u>Reviewer 2</u>: excellent project, well written and carefully planned. It is expected to have strong clinical and scientific impacts.

<u>Reviewer 3</u>: the potential clinical impact of this project is high, excellent clinical environment, very well described with a convincing implementation plan.



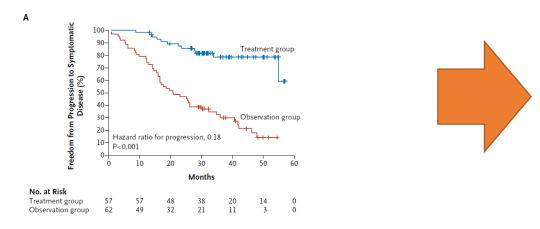




### Most patients relapse and become refractory to all available drugs → MM is largely incurable!

Current approach: no treatment of premalignant conditions (MGUS, smoldering MM) until symptomatic disease develops

Patients are stratified according to the probability of malignant transformation → Around 40% of SMM patients are considered HIGH RISK



Early treatment have been shown to be effective

Patients subgroups are defined by predetermined population-based criteria and not according to truly patient based approaches

#### Aim of the project:

- Improve patient stratification to avoid a 20% unnecessary treatment and include previously excluded subgroups
- Use more effective (immuno)therapies to avoid malignant transformation







Aim 1: determine with single-cell resolution how the epigenome and the transcriptome of tumour cells evolve from stable to progressive disease

Patients need to be tested periodically and this requires minimally invasive methods

San Miguel's group: genetic and molecular featurer of BM plasma cells are the same as Circulating Tumor Cells

Aim 2: evaluate every 6 months in blood samples

- role of CTCs numbers
- mutations in cell free DNA
- content of exomiRNAs → transfer of miRNA within exoxomes from MSC to PC contributes to disease progression

To predict risk of malignant transformation

Aim 3: define the immune signature of SMM related to disease stability or progression by monitoring patients every 6 months in blood samples and every year in BM samples.

A bionformatic analysis will be performed to compare their immune signature to the one of healthy patients.







# SCRAICH

### Microbiota-based screening of anal cancer in HIV-infected individuals.

#### **Consortium members:**

- 1. Ramon y Cajal research institute, Spain Sergio Serrano-Villar COORDINATOR
- 2. ASST Santi Paolo e Carlo, Italy Dott.ssa Camilla Tincati
- 3. University of Hohenheim, Germany Jana Seifert
- 4. Oslo University Hospital, Norway Marius Troseid
- 5. Agencia estatal consejo superior de investigaciones científicas, Spain Manuel Ferrer

Total requested funding: 734,279 → total funded by FRRB: 89.652

#### **Evaluation**:

<u>Reviewer 1</u>: The project is very well designed and the methodological part is robust and mastered. Expected results would have a high impact on patient care and follow-up by improving current strategy for anal cancer screening. The consortium is well-built and includes all the expertise needed to carry out the project.

<u>Reviewer 2</u>: Project with an interesting hypothesis focussing on bacterial properties of anal cancer patients. Could allow for new screening method.

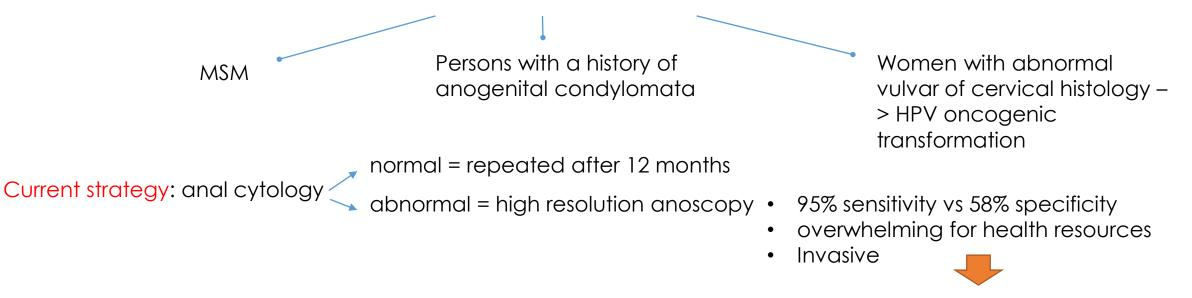
Reviewer 3: Relevant and well-developed project proposal







Anal cancer is 40 to 130 folds increased in HIV infected subjects



Need to improve the screening system

• Emerging evidence support the concept that intestinal bacteria might amplify or mitigate carcinogenesis

- $\rightarrow$  candidate bacteria biomarkers of pre-cancerous lesions have been identified in MSM
- In HIV women, cervical bacteria have been implicated in HPV associated pre-cancerous lesions

Aim of the project: combine anal cytology with analysis of bacterial biomarkers in anal epithelium to improve the screening for anal cancer in high risk population









Aim 1: identify in HIV infected MSM a set of anal-associated bacterial biomarkers to improve the accuracy of anal cytology

- species
- proteins
- metabolites

Aim 2: externally validate the diagnosis accuracy of microbiota based screening

**Aim 3**: generate a model linking bacteria to proteins and metabolite fluxes in order to

- Identify potential targets of intervention
- Dissect the mechanisms implicated in anal cancer and HIV infected individuals









## Ufficio Scientifico: Paola Larghi

E-mail: paola.larghi@frrb.it Tel.: 02 6765.0173

### Gestione Bandi e Progetti: Carmen De Francesco

E-mail: <u>carmen.defrancesco@frrb.it</u> Tel.: 02 6765.0170



Sede operativa: via T. Taramelli 12, 20124 Milano PEC: fondazioneregionalericercabiomedica@pec.it Website: www.frrb.regione.lombardia.it

